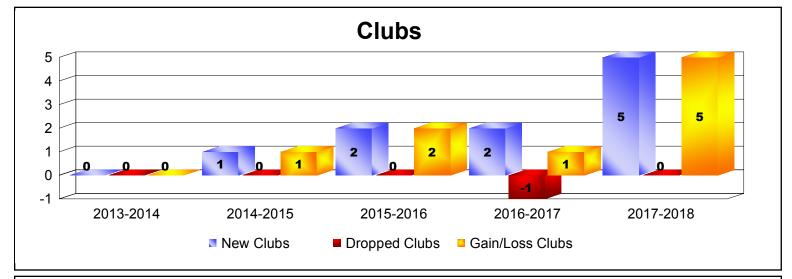
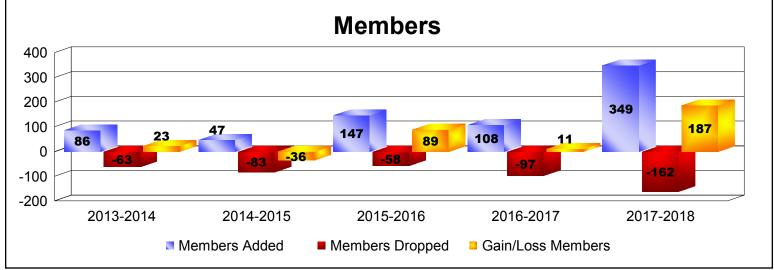
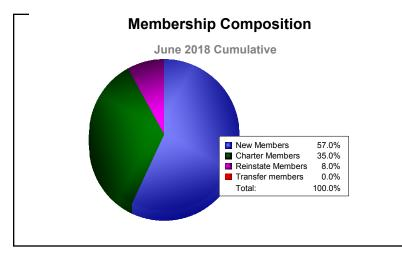
District 411 C

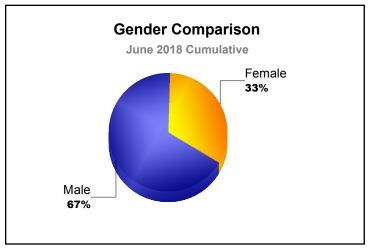
As of June 2018 Cumulative

Year	New Clubs	Dropped Clubs	Gain/ Loss Clubs	New Members	Charter Members	Reinstate Members	Transfer Members	Total Member Added	Total Members Dropped	Gain/ Loss Members
2013-2014	0	0	0	60	9	11	6	86	-63	23
2014-2015	1	0	1	23	21	3	0	47	-83	-36
2015-2016	2	0	2	87	52	2	6	147	-58	89
2016-2017	2	-1	1	46	57	4	1	108	-97	11
2017-2018	5	0	5	199	122	28	0	349	-162	187
Average	2	0	2	83	52	10	3	147	-93	55









MBR0065 Page 1 of 1 8/27/2018 9:26:36AM